

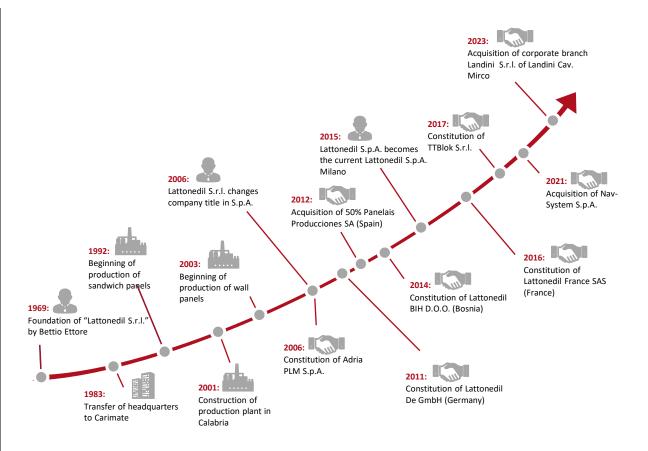
Historic evolution of the core business

The company was **founded in 1969** as a metal roofing installation firm.

At the end of the 1990s, thanks to the creation of new production lines for insulated panels, Lattonedil became a reference point for the national market, whose product portfolio was expanded during the 2000s with the creation of plants for the production of mineral wool, poly-carbonate and curved panels.

From 2011, the company began to develop the international market through the establishment of new companies and plants in Germany, Bosnia and France, and the acquisition of a stake (50%) in a company operating in Spain.

The Italian market remained the Group's main reference market; with this in mind, the acquisition of Nav-System S.p.A., a company focused on the market of controlled temperature systems, was finalised, allowing the Group to further differentiate its product portfolio.



Group's overview



420.4 €m⁽¹⁾

Consolidated turnover



13

Production plants



165,000 MT ⁽¹⁾

Steel purchased



24.8 €m (1)

Consolidated EBITDA



27 million sq

mt (1)

Panels produced



5,958 MWh (1)

Renewable energy produced



906 (1)

Employees



7,500 (1)

Customers served



100%

Family owned



LATTONEDIL

(1) Data referred to FY24

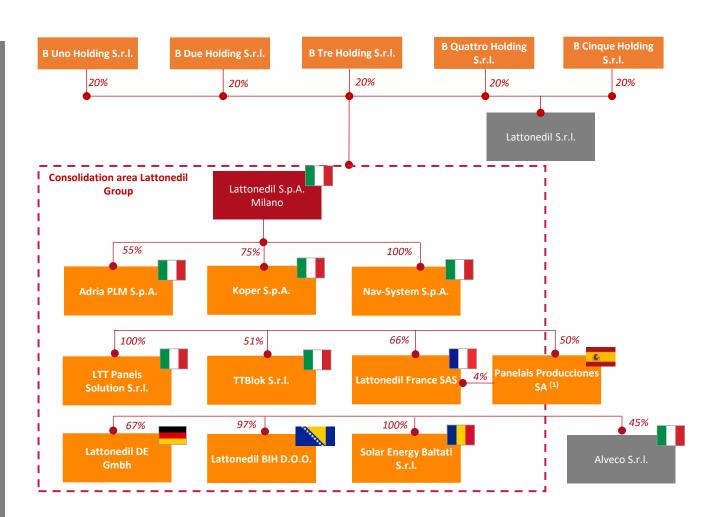
Corporate structure

The consolidation area of Lattonedil Group includes the Italian and foreign operating companies.

All the companies included in the perimeter are fully consolidated, with the exception of the Spanish company Panelais Producciones SA (consolidated using the proportional method) and Alveco S.r.l. (valued using the equity method).

The Parent Company Lattonedil S.p.A. Milano is owned equally by five holding companies that are related to the Bettio families.

Lattonedil S.r.l., which is not included in the consolidation area, **owns the industrial real estate branch** in which the main Italian companies operate.



Panelais Producciones SA owns the French company Modulto SARL (51% owned), the Spanish company Sismoha SL (75% owned) and the Portuguese company Panelais Portugal SA (100% owned).

Characteristics of the Group's companies

Lattonedil S.p.A. Milano -Carimate (CO)

Plant



- Production/warehou se/office premises totaling approximately 39,5000 m2 divided into three production sites.
- Group headquarters in Carimate (CO).

Management



 Group headquarters from which strategic corporate decisions are made.

Design and construction



 Design, technical management and marketing are organised in-house.

Production



 3 continuous and 3 discontinuous lines for the production of straight panels, curved panels and corrugated sheets.

Nav-System S.p.A. -Cesena

Plant



- Approx. 10,000 sq mt indoor.
- Approx. 35,000 sq mt outdoor for storage of finished products.
- Approx. 12,000 sq mt outside area (partially buildable) for future expansion used as yard.

Branches



 It operates through 3 branches: Silex (insulated panels), Engineering (plant construction and cold storage) and Sime (building insulation materials).

Production



 Production of sandwich panels, design and construction of temperature-controlled systems and insulation materials.

Panelais Producciones SA — Huerta (Salamanca)

Plant



About 100,000 sq mt

Design and construction



 Active in the production of polyurethane insulated panels, prefabricated modules, window components and profiles.

Production



3 continuous and 1 discontinuous line

Market



 Commercially present in the Iberian
Peninsula market in addition to the markets of North
Africa and South
America.

Other

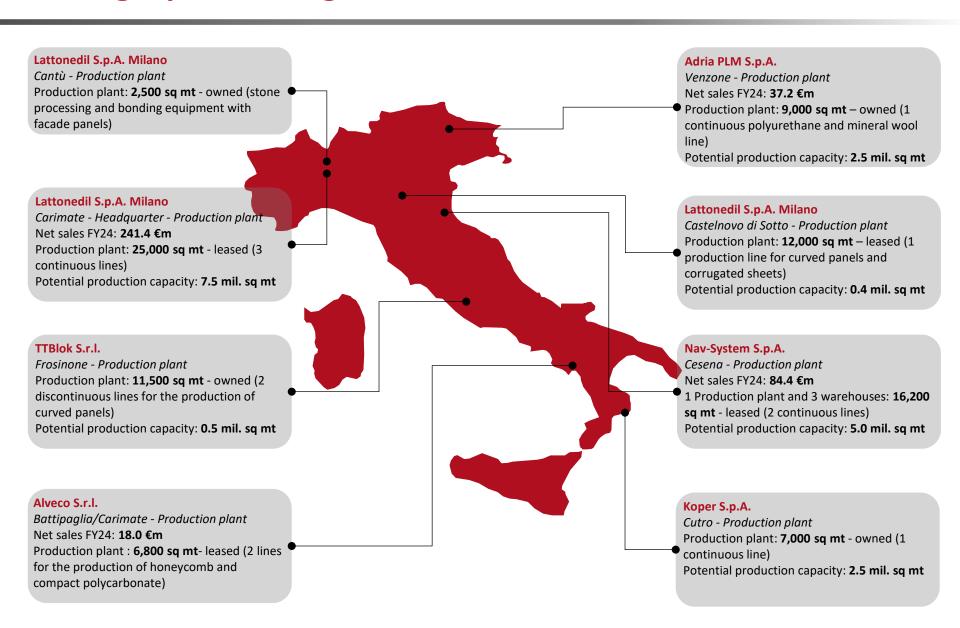
Strategic positioning



- A well-established industrial company in the market and internationally present in four European countries and one non-EU country. The Group's geographical diversification strengthens its position as one of the main players in the panel market sector.
- The geographic positioning allows shorter delivery times, guaranteeing a competitive advantage.
- There is a photovoltaic plant in Romania.

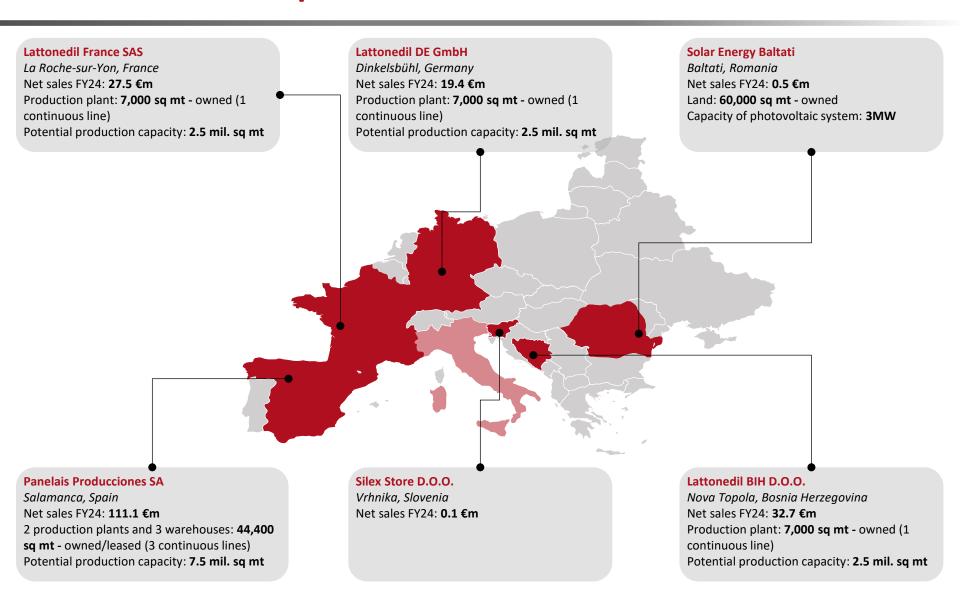
LATTONEDIL

Strategic positioning in the Italian market



LATTONEDIL Company Profile

International footprint



LATTONEDIL Company Profile 7

Business model

Lattonedil Group provides a wide range of solutions for the construction industry in all its forms:

- Industrial;
- Residential;
- Commercial;
- Logistics;
- Prefabrication;
- Livestock;
- Food.

Project management



Design & engineering

Development of innovative new products that can meet market demands



Design & Assistance

- · Customer support during the design process (also in bim)
- · Post-sales technical assistance

Additional services



Logistics & warehouse

Logistics services capable of serving customers in a timely manner

Industrial process











Moulding of

Expansion and solidification process of chemicals



Cutting of the panel

The panel is cut to



Placement and transport

Panels transported to the customer

Coils preparation

Placement of coils and chemicals into the warehouse, loaded onto production lines

Coils processing

Laying and profiling of coils to which the desired profile is imprinted

Insulation

Insertion of the chemical compound, mainly isocyanate and polyol, between the two sheets

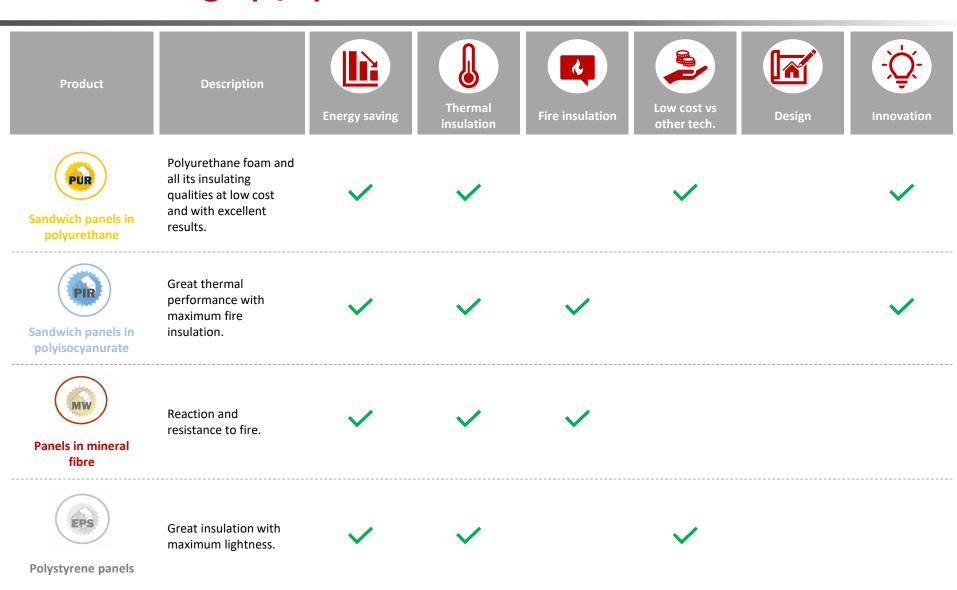
chemical products

size and then packed

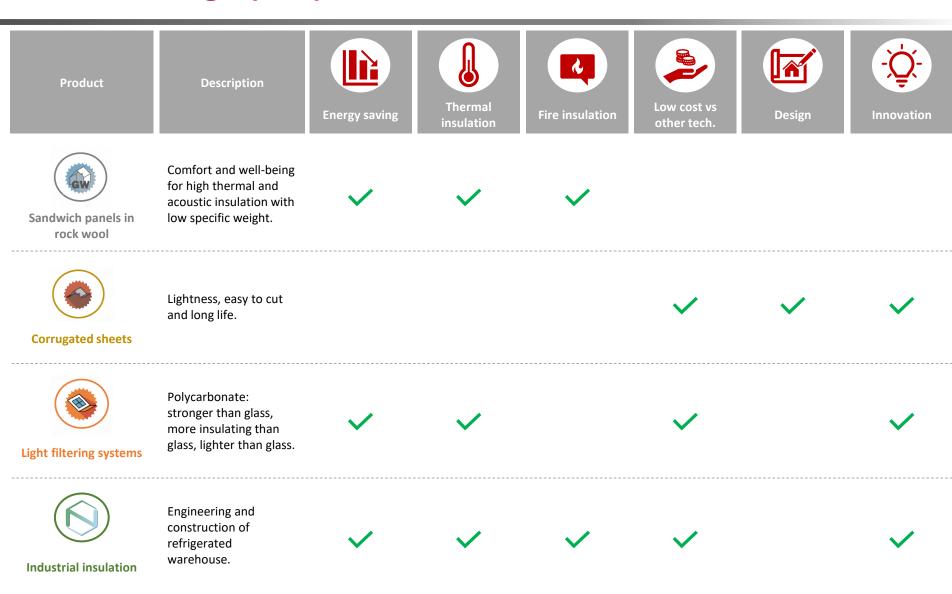
to the warehouse and loaded onto trucks for delivery

Company Profile LATTONEDIL

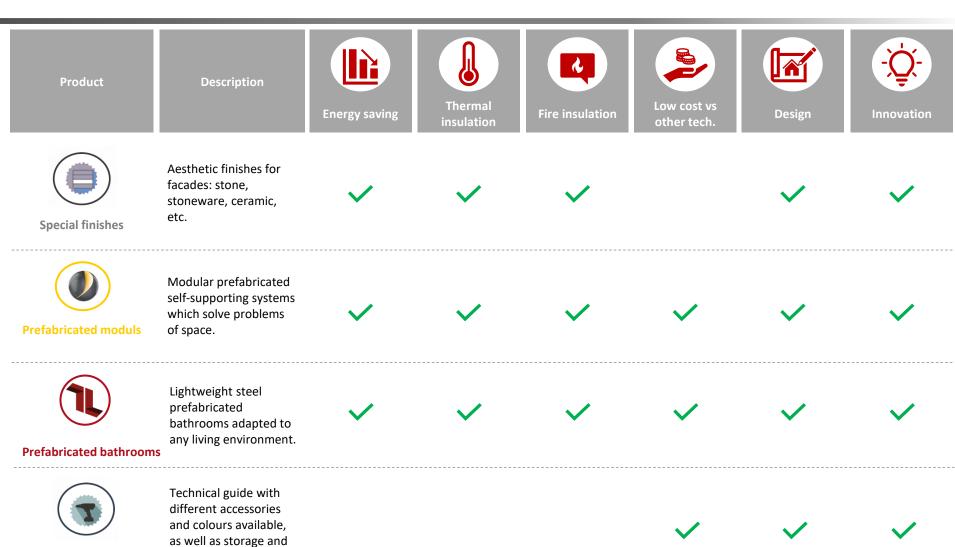
Product range (1/3)



Product range (2/3)



Product range (3/3)

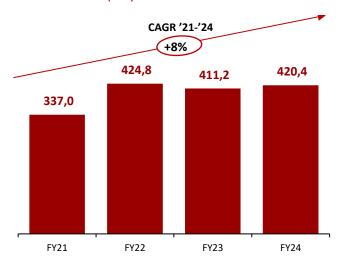


Accessories

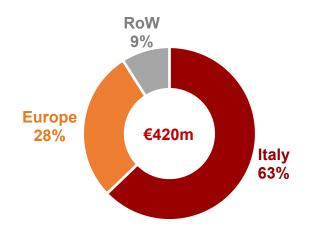
handling

Key financials

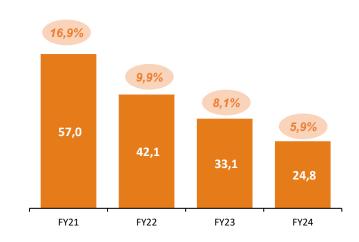
FY21 - FY24 Revenues (€m)



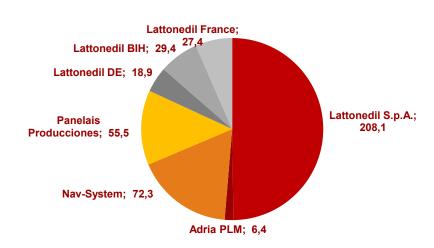
Revenues by geographical area FY24



EBITDA evolution (€m)/%

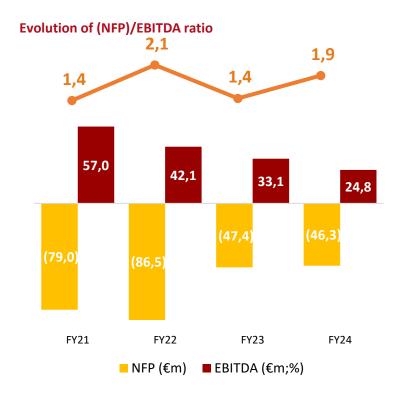


Contribution per company to consolidated revenues FY24

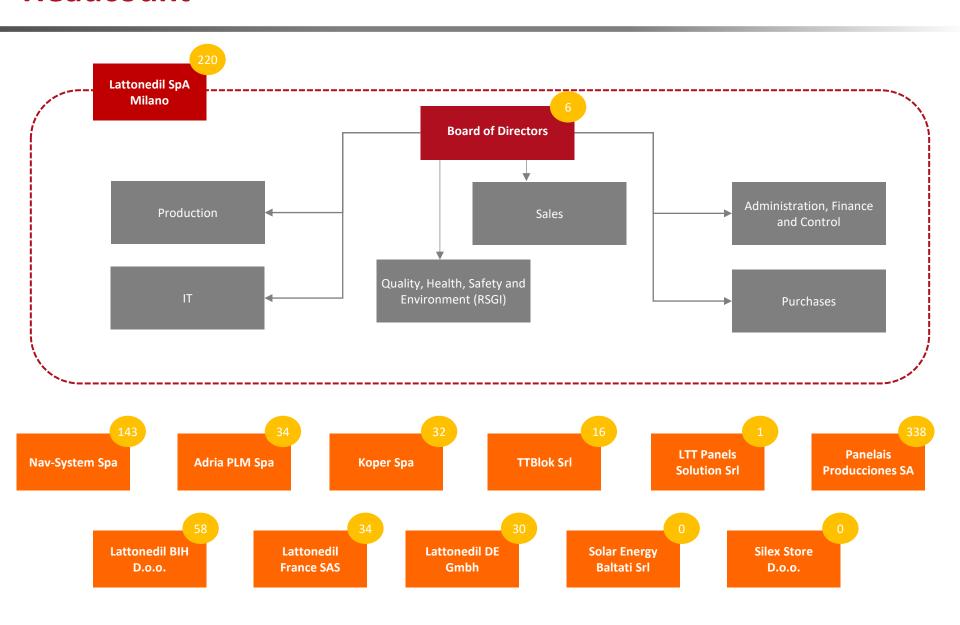


Consolidated key financials

Key financials				
€'000	FY21	FY22	FY23	FY24
Income statement				
Revenues	337.039	424.785	411.207	420.412
YoY %	52,6%	26,0%	(3,2)%	2,2%
Added value on consumptions	122.787	127.076	125.153	127.572
% on revenues from sales	36,4%	29,9%	30,4%	30,3%
EBITDA	57.018	42.084	33.124	24.781
% on revenues from sales	16,9%	9,9%	8,1%	5,9%
EBIT	49.126	32.077	23.698	15.811
Current profits	48.132	30.141	20.820	13.022
EBT	34.133	31.218	20.501	12.501
% on revenues from sales	10,1%	7,3%	5,0%	3,0%
Net income	22.449	23.472	14.743	8.539
Number of employees	765	801	856	906
Balance sheet				
Inventory	89.738	97.667	72.668	83.083
Trade receivables	98.833	109.062	125.012	119.794
Net Financial Position	(78.987)	(86.530)	(47.442)	(46.339)
Net equity	73.561	87.849	99.702	105.333



Headcount⁽¹⁾



The first Report on sustainability

Lattonedil started in 2023 the a phased process for the publication of its first **Report on sustainability**.

The process has started from a first phase of benchmark and actual Lattonedil's positioning analysis followed by the materiality analysis and the individuation of the Sustainibility Plan's targets.

In July 2023 the first CSR Company Profile has been published and the Report on sustainability of 2023 is available since June 2024. In addition, in 2025 Lattonedil Group's Report on sustainability will be publish.

Through this process, Lattonedil Group would like to formalize the ongoing activities in **CSR field** and improve their impacts implementing and monitoring specific targets.

Way to Report of sustainability

	Phase 1	Phase 2	Phase 3	Phase 4	Phase 5
ı	Benchmark and	Materiality	Strategy and	CSR Company	Report on
ı	actual Lattonedil's	analysis	Sustainability Plan	Profile of 2022	sustainability of
ı	positioning				2023
ı	analysis				

Project Timeline

P hases	Jan	Feb	Mar	Apr	May	Jun	Jul	Aug	Sep	Oct	Nov	Dec	Jan	Feb	Mar	Apr	May	Jun
Benchmark and actual Lattonedil's positioning analysis																		
M ateriality analysis																		
Strategy and Sustainability Plan																		
CSR Company Profile of 2022																		
Report on sustainability of 2023																		





www.lattonedil.com